COMPLIANT



GOOD-ARK Electronics


## **Bridge Rectifiers**

#### **Features**

- UL recognition file #E230084
- High surge current capability
- Ideal for printed circuit boards
- Solder dip 275 °C max. 7 s, per JESD 22-B106

## **Applications**

 General purpose use in AC/DC bridge full wave rectification for power supply, home appliances, office equipment, industrial automation applications.



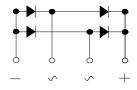
#### **Mechanical Data**

• Package: KBU

Molding compound meets UL 94 V-0 flammability rating,RoHS- compliant

• **Terminals**: Tin plated leads, solderable per J-STD-002 and JESD22-B102

• Polarity: As marked on body



| Maximum Ratings (TA=25°C unless otherwise noted)                                   |                         |                  |             |            |            |            |            |            |                        |                  |
|--|-------------------------|------------------|-------------|------------|------------|------------|------------|------------|------------------------|------------------|
| Parameter  |                         | Symbol           | KBU<br>4005 | KBU<br>401 | KBU<br>402 | KBU<br>404 | KBU<br>406 | KBU<br>408 | KBU<br>410             | Unit             |
| Device marking code  |                         |                  | KBU4005     | KBU401     | KBU402     | KBU404     | KBU406     | KBU408     | KBU410                 |                  |
| Repetitive Peak Reverse Voltage  |                         | $V_{RRM}$        | 50          | 100        | 200        | 400        | 600        | 800        | 1000                   | V                |
| Average Rectified With heatsink Output Current Tc=110℃                             |                         |                  | 4           |            |            |            |            |            |                        | Α                |
| @60Hz sine<br>Wave, R-load,  | Without heatsink Ta=25℃ | Io               | 2.2         |            |            |            |            |            |                        |                  |
| Surge(Non-repetitive)Forward Current<br>@60Hz Half- sine Wave,<br>1 cycle, Ta=25°C |                         | I <sub>FSM</sub> | 120         |            |            |            |            |            |                        | Α                |
| Current Squared Time<br>@1ms≤t<8.3ms Tj=25℃, Rating of<br>per diode                |                         | l <sup>2</sup> t | 60          |            |            |            |            |            |                        | A <sup>2</sup> S |
| Storage Temperature  |                         | Tstg             | -55 ~+150   |            |            |            |            |            | $^{\circ}\!\mathbb{C}$ |                  |
| Junction Temperature   |                         | T <sub>J</sub>   | -55 ~+150   |            |            |            |            |            |                        | ${\mathbb C}$    |



# KBU4005 thru KBU410 GOOD-ARK Electronics

| Electrical Characteristics (TA=25°C unless otherwise noted)       |                  |                                   |             |            |            |            |            |            |            |      |
|---|------------------|-----------------------------------|-------------|------------|------------|------------|------------|------------|------------|------|
| Parameter   | Symbol           | Test<br>Conditions                | KBU<br>4005 | KBU<br>401 | KBU<br>402 | KBU<br>404 | KBU<br>406 | KBU<br>408 | KBU<br>410 | Unit |
| Maximum instantaneous forward voltage drop per diode              | V <sub>FM</sub>  | IFM=2A                            |             |            |            | 1.0        |            |            |            | V    |
| Maximum DC reverse current at rated DC blocking voltage per diode | I <sub>RRM</sub> | V <sub>RM</sub> =V <sub>RRM</sub> |             |            |            | 10         |            |            |            | μA   |

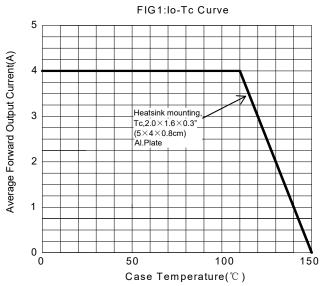
| Thermal Characteristics (TA=25°C unless otherwise noted) |  |                       |             |            |            |            |            |            |            |      |
|--|--|-----------------------|-------------|------------|------------|------------|------------|------------|------------|------|
| Parameter  |  | Symbol                | KBU<br>4005 | KBU<br>401 | KBU<br>402 | KBU<br>404 | KBU<br>406 | KBU<br>408 | KBU<br>410 | Unit |
| Thermal<br>Resistance                                    | Between junction and ambient, Without heatsink | $R_{	heta J-A}$       | 25          |            |            |            |            |            |            | °CM  |
|  | Between junction and case, With heatsink       | $R_{	heta 	ext{J-C}}$ |             |            |            | 7.5        |            |            |            | °C/W |

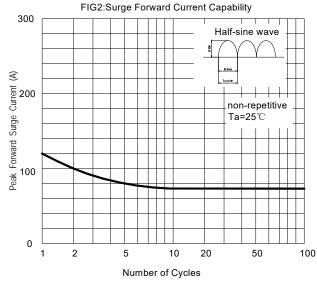
#### Notes:

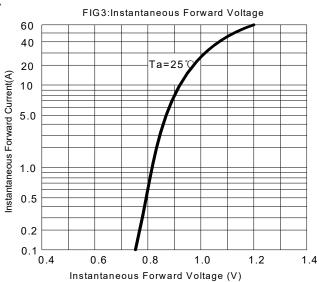
- 1. Thermal resistance from junction to ambient with units mounted in free air ,no heat sink,P.C.B. at 0.375" (9.5mm) lead length with 0.5×0.5"(12×12mm) copper pads.
- 2. Thermal resistance from junction to case with units mounted on an aluminum plate heat sink.

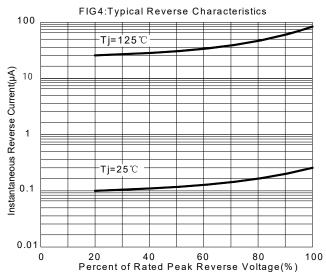
### **Ratings and Characteristics Curves**

(TA = 25°C unless otherwise noted)





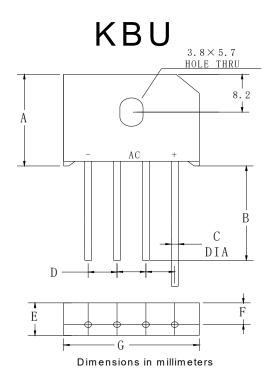






## **Package Outline Dimensions**

in inches (millimeters)



| KBU |      |      |  |  |  |  |
|-----|------|------|--|--|--|--|
| Dim | Min  | Max  |  |  |  |  |
| Α   | 18.8 | 19.8 |  |  |  |  |
| В   | 20.0 | 1    |  |  |  |  |
| С   | 1.2  | 1.3  |  |  |  |  |
| D   | 4.6  | 5.6  |  |  |  |  |
| Е   | 6.8  | 7.1  |  |  |  |  |
| F   | 4.6  | 5.0  |  |  |  |  |
| G   | 22.7 | 23.7 |  |  |  |  |

## **Revision History**

| Document Version | Date of release | Description of changes |
|------------------|-----------------|------------------------|
| Rev.A            | 2019.08.13      | First issue            |
|                  |                 |                        |
|                  |                 |                        |

## KBU4005 thru KBU410



GOOD-ARK Electronics

#### **Disclaimers**

These materials are intended as a reference to assist our customers in the selection of the Suzhou Good-Ark product best suited to the customer's application; they do not convey any license under any intellectual property rights, or any other rights, belonging to Suzhou Good-Ark Electronics Co., Ltd.or a third party.

Suzhou Good-Ark Electronics Co., Ltd. assumes no responsibility for any damage, or infringement of any third-party's rights, originating in the use of any product data, diagrams, charts, programs, algorithms, or circuit application examples contained in these materials.

All information contained in these materials, including product data, diagrams, charts, programs and algorithms represents information on products at the time of publication of these materials, and are subject to change by Suzhou Good-Ark Electronics Co., Ltd. without notice due to product improvements or other reasons. It is therefore recommended that customers contact Suzhou Good-Ark Electronics Co., Ltd. or an authorized Suzhou Good-Ark Electronics Co., Ltd. for the latest product information before purchasing a product listed herein. The information described here may contain technical inaccuracies or typographical errors. Suzhou Good-Ark Electronics Co., Ltd. assumes no responsibility for any damage, liability, or other loss rising from these inaccuracies or errors. Please also pay attention to information published by Suzhou Good-Ark Electronics Co., Ltd. by various means, including our website home page.

(http://www.goodark.com)

When using any or all of the information contained in these materials, including product data, diagrams, charts, programs, and algorithms, Please be sure to evaluate all information as a total system before making a final decision on the applicability of the information and products. Suzhou Good-Ark Electronics Co., Ltd. assumes no responsibility for any damage, liability or other loss resulting from the information contained herein.

The prior written approval of Suzhou Good-Ark Electronics Co., Ltd. is necessary to reprint or reproduce in whole or in part these materials.

Please contact Suzhou Good-Ark Electronics Co., Ltd. or an authorized distributor for further details on these materials or the products contained herein.